

Modular Cooking Range Line EVO900 4-Burner Gas Boiling Top

ITEM #	
MODEL #	
NAME #	
SIS #	_
AIA #	



392002 (Z9GCGH4S00)

4-burner (1x10 kW, 3x6 kW) gas boiling top

Short Form Specification

Item No.

To be installed on open base installations, bridging supports or cantilever systems. High efficiency flower flame burners with continuous power regulations and optimized combustion. Flame failure device as standard on burners to protect against accidental extinguishing. Exterior panels of unit in stainless steel with Scotch Brite finish. Pan supports in heavy duty stainless steel. Extra strength work top in heavy duty 2 mm stainless steel. Right-angled side edges to allow flush-fitting junction between units.

Main Features

- Unit to be mounted on open base cupboards, bridging supports or cantilever systems.
- The three 6 kW and one 10 kW high efficiency burners are available in two different sizes to suit high performing cooking requirements of the most demanding customers:
 - -60 mm burners with continuous power regulation from 1.5 to 6 kW
 - -100 mm burners with continuous power regulation from 2.2 kW to 10 kW
- Gas appliance supplied for use with natural or LPG gas, conversion jets supplied as standard.
- Large sized pan support in cast iron (stainless steel as option) with long center fins to allow the use of the largest down to the smallest pans.
- Burners with optimized combustion.
- Flame failure device on each burner protects against gas leakage when accidental extinguishing of the flame occurs.
- · Protected pilot light.
- The special design of the control knob system guarantees against water infiltration.
- IPX5 water protection.
- Control knobs provide smooth, continuous rotation from min to max power level.
- · Suitable for countertop installation.

Construction

- All exterior panels in Stainless Steel with Scotch Brite finishing.
- AISI 304 stainless steel worktop, 2mm thick.
- Model has right-angled side edges to allow flush fitting joints between units, eliminating gaps and possible dirt traps.
- · Pan supports in stainless steel.
- Unit is 900mm deep to give a larger working surface area.

APPROVAL:



Modular Cooking Range Line EV0900 4-Burner Gas Boiling Top

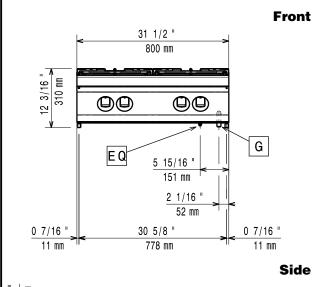
Optional Accessories

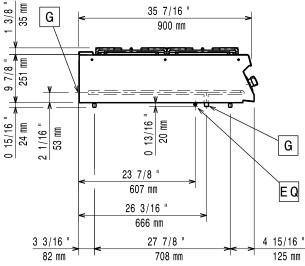
•	ptioliai Accessories		
•	Junction sealing kit	PNC 206086	
•	Draught diverter, 150 mm diameter	PNC 206132	
•	Matching ring for flue condenser, 150 mm diameter	PNC 206133	
•	Support for bridge type installation, 800 mm	PNC 206137	
•	Support for bridge type installation, 1000 mm	PNC 206138	
•	Support for bridge type installation, 1200 mm	PNC 206139	
•	Support for bridge type installation, 1400 mm	PNC 206140	
•	Support for bridge type installation, 1600 mm	PNC 206141	
•	Side handrail for right/left hand	PNC 206165	
•	Frontal handrail 800 mm	PNC 206167	
•	Single burner radiant plate for pan support	PNC 206170	
•	Single burner smooth plate for direct cooking - fits frontal burners only	PNC 206171	
•	Single burner ribbed plate for direct cooking - fits frontal burners only	PNC 206172	
•	Large handrail (portioning shelf) 800 mm	PNC 206186	
•	Frontal handrail 1200 mm	PNC 206191	
•	Frontal handrail 1600 mm	PNC 206192	
•	Pair of cast iron grids for gas ranges and boiling tops	PNC 206208	
•	Flue condenser for 1 module, 150 mm diameter	PNC 206246	
•	Water column with swivel arm (water column extension not included)	PNC 206289	
•	Water column extension	PNC 206290	
•	Stainless steel grid for 2 burners	PNC 206298	
•	Chimney upstand, 800 mm	PNC 206304	
•	2 side covering panels, height 250 mm, depth 900 mm $$	PNC 206321	
	Wok pan support for open burners (EVO700/900)	PNC 206363	
•	Kit town gas nozzles (G150) for EVO900 gas range	PNC 206384	
•	Kit G.25.3 (NI) gas nozzles for 900 top gas cookers	PNC 206457	
•	Pressure regulator for gas units	PNC 927225	

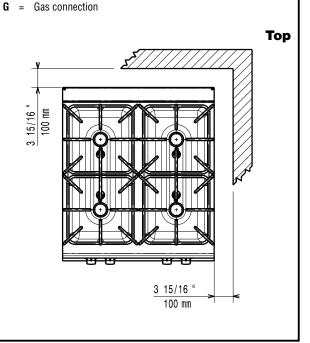




Modular Cooking Range Line EVO900 4-Burner Gas Boiling







Gas

Gas Power:

392002 (Z9GCGH4S00) 28 kW

Natural Gas G20 (20mbar) Standard gas delivery:

LPG;Natural Gas Gas Type Option:

Gas Inlet: 1/2"

Key Information:

Front Burners Power: 6 - 6 kW **Back Burners Power:** 10 - 6 kW Ø 100 Ø 60 **Back Burners Dimension - mm** Front Burners Dimension - mm Ø 60 Ø 60 Net weight: 79 ka **Shipping weight:** 53 kg Shipping height: 530 mm Shipping width: 1010 mm Shipping depth: 860 mm Shipping volume: $0.46 \, m^3$

If appliance is set up or next to or against temperature sensitive furniture or similar, a safety gap of approximately 150 mm should be maintained or some form of heat insulation fitted.

Certification group: N9CG

